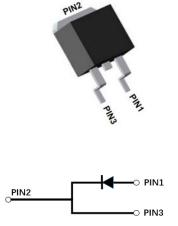


YJD106506BQG2Q



Silicon Carbide Schottky Diode

V _{RRM}	650 V
I _{F (135°C)}	10 A
Q _c	25 nC



Features

- Positive temperature coefficient
- Temperature-independent switching
- Maximum working temperature at 175 °C
- Unipolar devices and zero reverse recovery current
- Zero forward recovery current
- Essentially no switching losses
- Reduction of heat sink requirements
- AEC-Q101 qualified
- High-frequency operation
- Reduction of EMI

Typical Applications

Typical applications are in power factor correction(PFC), solar inverter, uninterruptible power supply, motor drives, photovoltaic inverter, electric car and charger.

Mechanical Data

- Package: TO-263 Molding compound meets UL 94 V-0 flammability rating, RoHS-compliant, halogen-free
- Terminals: Tin plated leads
- Polarity: As marked

■Maximum Ratings (T_c=25[°]C Unless otherwise specified)

PARAMTETER	SYMBOL	UNIT	VALUE
Device marking code			D106506BQG2
Reverse voltage (repetitive peak) @ T _j =25°C	V _{RRM}	V	650
Reverse voltage (Surge Peak) @ T _j =25°C	V _{RSM}	V	650
Reverse voltage (DC) @ Tj=25°C	V _{DC}	V	650
Continuous forward current @ $T_c=25^{\circ}C$			21
Continuous forward current @ T _c =135°C	I _F	А	10
Continuous forward current @ T _c =157°C			6
Non-repetitive peak forward surge current @ $T_c=25^{\circ}C$, tp=10ms, Half Sine Wave	I _{FSM}	А	65
Power Dissipation@ T _c =25°C	P		84
Power Dissipation@ T _c =110°C	Ρτοτ	W	36
i²t Value@ Tc=25°C ,tp=10ms	∫ i²dt	A ² S	21
Operating junction and Storage temperature range	T _j ,T _{stg}	°C	-55 to +175



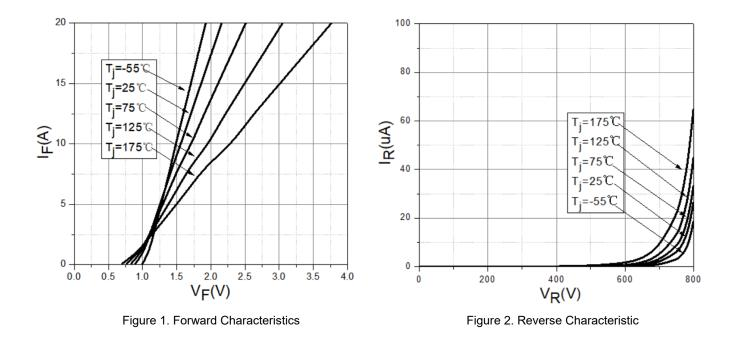
Electrical Characteristics

PARAMTETER	SYMBOL	UNIT	TEST CONDITIONS	Тур.	Max.
	V _F	v	I _F =6A, T _j =25°C	1.31	1.5
Forward voltage drop			I _F =6A, T _j =175°C	1.65	-
Deveree leekees surrent	I _R	μA	V _R =650V, T _j =25°C	0.5	25
Reverse leakage current			V _R =650V, T _j =175°C	5	-
Total capacitive charge	Qc	nC	$V_{\text{R}}\text{=}400\text{V},T_{j}\text{=}25^{\circ}\text{C}$, $Q\text{C}\text{=}J_{0}^{\text{VR}}\text{C}(\text{V})\text{dV}$	25	-
			V _R =0V, f=1MHZ	378	-
Total capacitance C	pF	V _R =200V, f=1MHZ	51	-	
			V _R =400V, f=1MHZ	49	-
Capacitance Stored Energy	Ec	μJ	V _R =400V	3	-

■Thermal Characteristics (Ta=25°C Unless otherwise specified)

PARAMETER	SYMBOL	UNIT	Value
Thermal resistance	R _{8J-C}	°C W	1.75

■Typical Characteristics



YJD106506BQG2Q

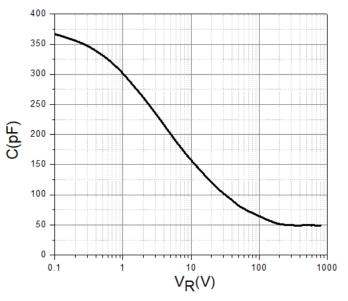


Figure 3. Capacitance vs. Reverse Voltage

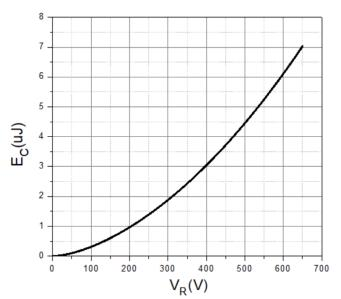


Figure 5. Capacitance Stored Energy

80 10% Duty 20% Duty 70 30% Duty Thermal Resistance(°C**W**) 50% Duty 60 0.5 70% Duty 0.2 IF(peak) (A) DC 0.1 0.05 0 0.02 0.0 20 10 singlepulse 0.01 0 -75 100 1E-6 25 50 125 150 1E-5 175 т_с (°С) Figure 7. Current Derating

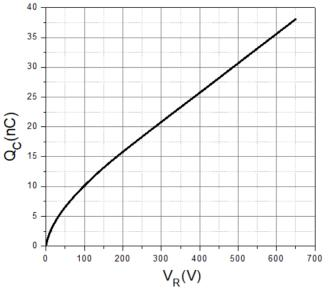
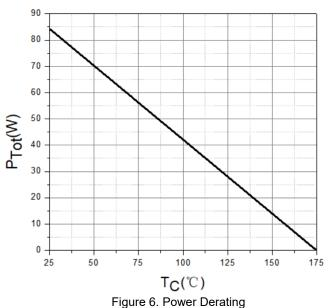
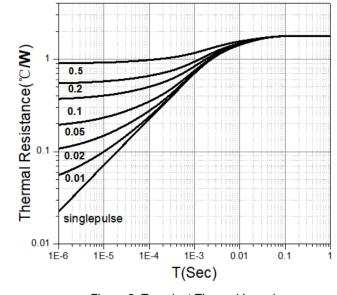
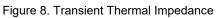


Figure 4. Total Capacitance Charge vs. Reverse Voltage



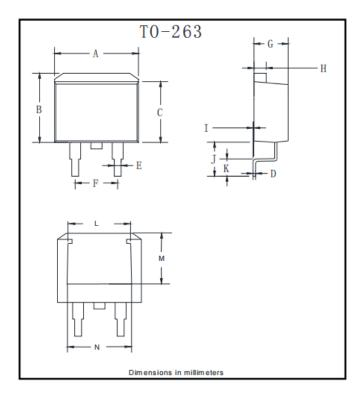




3/5



Outline Dimensions



TO-263				
Dim	Min	Max		
А	9.5	11.5		
В	9.7	10.5		
С	8.4	9.0		
D	0.28	0.64		
E	0.68	0.94		
F	4.55	5.6		
G	4.04	5.10		
Н	1.14	1.4		
I	0	0.2		
J	4.9	6.05		
К	1.79	2.79		
L	7.3	7.9		
М	6.2	6.8		
Ν	7.6	8.2		

4 / 5



Disclaimer

The information presented in this document is for reference only. Yangzhou Yangjie Electronic Technology Co., Ltd. reserves the right to make changes without notice for the specification of the products displayed herein to improve reliability, function or design or otherwise.

The product listed herein is designed to be used with ordinary electronic equipment or devices, and not designed to be used with equipment or devices which require high level of reliability and the malfunction of with would directly endanger human life (such as medical instruments, transportation equipment, aerospace machinery, nuclear-reactor controllers, fuel controllers and other safety devices), Yangjie or anyone on its behalf, assumes no responsibility or liability for any damages resulting from such improper use of sale.

This publication supersedes & replaces all information previously supplied. For additional information, please visit our website http:// www.21yangjie.com , or consult your nearest Yangjie's sales office for further assistance.